# **Banner Health 2022 CHNA**

Banner Behavioral Health Hospital



Making health care easier, so life can be better.

## **TABLE OF CONTENTS**

Executive Summary	3
Introduction	5
Purpose of the CHNA Report	5
About Banner Health	6
Banner Health's COVID-19 Impact Statement	7
About Banner Behavioral Health Hospital	9
About Maricopa County	10
Facility Inpatient Origin by Zip Code Map	11
Community Demographics	12
Process and Methods Used to Conduct the CHNA	13
Banner Health CHNA Organizational Structure	14
Primary Data	14
Secondary Data	18
Data Limitations and Information Gaps	20
Prioritization of Community Health Needs	20
Description of Prioritized Community Health Needs	23
Community Health Need #1: Improving the health of the communities we serve	23
Community Health Need #2: Chronic Disease Management	27
Community Health Need #3: Behavioral Health	31
Needs Identified but Not Prioritized	34
2019 CHNA Follow-Up and Review	35
Appendix A. List of Data Sources	38
Appendix B. Steering Committee and Additional Stakeholders	58

## **EXECUTIVE SUMMARY**

## Community Health Needs Assessment Background

The Patient Protection and Affordable Care Act (PPACA) outlines requirements that nonprofit hospitals must satisfy to maintain their tax-exempt status under section 501(c)(3) of the Internal Revenue Code. One such requirement added by the ACA, Section 5019(r) of the Code, requires nonprofit hospitals to conduct a Community Health Needs Assessment (CHNA) and adopt implementation strategies to address the identified needs for the community at least once every three years. As part of the CHNA, each hospital is required to collect input from individuals in the community, including public health experts as well as residents, representatives, or leaders of low-income, minority, and medically underserved populations.

Beginning in early 2016, the Banner Health CHNA Steering Committee partnered with the Maricopa County Department of Public Health, and the Maricopa County Synapse coalition, a coalition of non-profit and federally qualified health care partners, worked collaboratively and assessed the health needs of residents in Maricopa County, Arizona, including the primary services area for Banner Behavioral Health Hospital. The CHNA process undertaken and described in this report was conducted in compliance with federal requirements.

## **Summary of Prioritization Process**

As part of the process for evaluating community need, a Banner Health formed a CHNA Steering Committee. This committee, which was commissioned to guide the CHNA process, was comprised of professionals from a variety of disciplines across the organization. This steering committee provided guidance in all aspects of the CHNA process, including development of the process, prioritization of the significant health needs identified and development of the implementation strategies, anticipated outcomes, and related measures. A list of the steering committee members can be found in Appendix B.

In the spirit of the organization's continued commitment to providing excellent patient care, Banner Health established systemwide guidelines for each of its acute care hospitals and three inpatient rehab facilities with the following goals at the heart of the endeavor:

- Effectively define the current community programs and services provided by the facility.
- Assess the total impact of existing programs and services on the community.
- Identify the current health needs of the surrounding population.
- Determine any health needs that are not being met by those programs and services, and/or ways to increase access to needed services.
- Provide a plan for future programs and services that will meet and/or continue to meet the community's needs.

## Summary of Prioritized Needs

Banner Health has a strong history of dedication to its community and providing care to underserved populations. The CHNA process continues to help identify additional opportunities to better care for populations within the community who have special and/or unmet needs; this has only strengthened Banner's commitment to "making health care easier, so life can be better". The following statements summarize each of the areas of priority for Banner Behavioral Health Hospital and are based on data and information gathered through the CHNA.

#### 1. Access to Care

- a. Maricopa County has a higher uninsured rate than that of the United States (County Health Rankings, 2022).
- b. Five of Banner Health's facilities have a higher Inpatient Hospitalization rate for Medicaid patients compared to Maricopa County (ADHS, 2020).

#### 2. Chronic Disease Management

- a. Approximately 40% of Maricopa County community survey participants identified overweight and obesity as one of the top three health issues impacting the population (Maricopa County Community Survey, 2021).
- b. Cancer, COVID-19, and cardiovascular disease were the top three causes of death within the Primary Services Areas of Banner facilities (ADHS, 2020).
- c. Fatalities from Diabetes rose in 2020 to 11.27 per 100,000 from 9.99 per 100,000 in 2019 (AZ Vital Statistics, 2020).

#### 3. **Behavioral Health**

- a. Mental health issues and alcohol/substance abuse were two of the top three health issues identified by Maricopa County community survey participants at 28% and 29% respectively (Maricopa County Community Survey, 2021).
- b. Arizona Health Improvement Plan research indicates a 300% increase in self-reported depression from 2019 to 2020 in Arizona (AzHIP, 2021).
- c. From 2019 to 2020 Maricopa County saw an increase in the rate of drug related overdoses and opioid related overdoses (ADHS, 2020).

The CHNA Report was adopted by the Banner Health Board of Directors on December 9<sup>th</sup>, 2022



## INTRODUCTION

## Purpose of the CHNA Report

The purpose of this CHNA is to identify and prioritize significant health needs of the community served by Banner Behavioral Health Hospital (BBHH). The priorities identified in this report help to guide the hospital's ongoing community health improvement programs and community benefit activities. This CHNA report meets requirements of the ACA that nonprofit hospitals conduct a CHNA at least once every three years.

Banner Behavioral Health Hospital is dedicated to enhancing the health of the communities it serves. The findings from this CHNA report serve as a foundation for understanding the health needs found in the community and will inform the implementation strategies selected. This report complies with federal tax requirements set forth in Internal Revenue Code Section 501(r) requiring hospital facilities owned and operated by an organization described in Internal Revenue Code Section 501(c)(3) to conduct a CHNA at least once every three years. Regarding the CHNA, the ACA specifically requires nonprofit hospitals to:

- 1. Collect and take into account input from public health experts, community leaders, and representatives of high need populations this includes minority groups, low-income individuals, medically underserved populations, and those with chronic conditions;
- 2. Identify and prioritize community health needs;
- 3. Document a separate CHNA for each individual hospital; and,
- 4. Make the CHNA report widely available to the public. In addition, each nonprofit hospital must adopt an implementation strategy that describes how the hospital will address the identified significant community health needs.

This is the fourth cycle for Banner Health, with the third cycle completed in 2019. Feedback on the previous CHNA and Implementation Strategy will be addressed later in the report.

This CHNA report was adopted by the Banner Health's board on December 9<sup>th</sup>, 2022.

This report is widely available to the public on the hospital's website bannerhealth.com, and a paper copy is available for inspection upon request at <a href="mailto:CHNA.CommunityFeedback@bannerhealth.com">CHNA.CommunityFeedback@bannerhealth.com</a>

Written comments on this report can be submitted by email to: CHNA.CommunityFeedback@bannerhealth.com



#### **About Banner Health**

Headquartered in Phoenix, Arizona, Banner Health is one of the nation's largest nonprofit health care systems and is guided by our nonprofit mission: "Making health care easier, so life can be better." This mission serves as the cornerstone of operations at our 30 acute care facilities located in small and large, rural and urban communities, spanning 6 western states. Collectively, these facilities serve an incredibly diverse patient population. In these communities, Banner Health provides more than \$650M annually in charity care – treatment without expectation of being paid. As a nonprofit organization, Banner reinvests revenues to add new hospital beds, enhance patient care and support services, expand treatment technologies, and maintain equipment and facilities. Furthermore, Banner subsidizes medical education costs for hundreds of physicians in our residency training programs in Phoenix and Tucson, Arizona and Greeley, Colorado.

With organizational oversight from a 14-member board of directors and guidance from both clinical and non-clinical system and facility leaders, more than 52,000 employees work tirelessly to provide excellent care to patients in Banner Health acute care hospitals, rehabilitation hospitals, urgent cares, clinics, surgery centers, home care, hospice facilities, telehealth, and other care settings.

While Banner has the experience and expertise to provide primary care, hospital care, outpatient services, imaging services, rehabilitation services, long-term acute care, and home care to patients facing virtually any health conditions, an array of core services and specialized services are also provided. Some of the core services include: cancer care, emergency care, heart care, maternity services, neurosciences, orthopedics, pediatrics and surgical care. Specialized services include behavioral health, burn care, high-risk obstetrics, Level 1 Trauma care, organ and bone marrow transplantation and medical toxicology. We also participate in a multitude of local, national, and global research initiatives, including those spearheaded by researchers at our three Banner- University Medical Centers, Banner Alzheimer's Institute, and Banner Sun Health Research Institute.

Ultimately, Banner's unwavering commitment to the health and well-being of its communities has earned accolades from an array of industry organizations, Banner Health's Supply Chain was recognized as second in the nation in 2021, and one of the nation's Top 10 Integrated Health Systems according to SDI and Modern Healthcare Magazine. Banner Alzheimer's Institute has also garnered international recognition for its groundbreaking Alzheimer's Prevention Initiative, brain imaging research and patient care programs. Further, Banner Health, which is the second largest private employer in both Arizona and Northern Colorado, continues to be recognized as one of the "Best Places to Work" by Becker's Hospital Review.



## Banner Health's COVID-19 Impact Statement

In December of 2019 SARS-CoV-2, also known as COVID-19, was discovered in Wuhan, China. The first case treated at a Banner facility was on March 7<sup>th</sup>, 2020. In March 2020, Banner implemented the following in response to the pandemic:

- Convened EOC Command Center to plan, monitor, and execute a response plan.
- Developed a digital dashboard to monitor all activity.
- Expanded Telemedicine services for Banner Urgent Care and all Banner Medical Groups.
- Leveraged Banner Innovation Group to address real time problems, defined by EOC, such as PPE supply.
- Banner paused elective surgeries, enacted a no visitor policy, and where possible, moved employees to work from home status.

Throughout the COVID-19 Pandemic, Banner was a leader in the communities they were located in, by treating patients with COVID-19 and providing consistent and ongoing communication to the public. Since March 2020, Banner has faced multiple COVID-19 surges, PPE shortages, staffing difficulty (involving shortages, staff safety, and employee health), however, Banner continues to be committed to "Making health care easier, so life can be better."

Banner Health leveraged technology to provide care and up to date information to community members throughout the pandemic. Through the BannerHealth.com website and Banner apps, Banner provided a trusted source of communication to our communities.

- Banner Website Page Views: From March 2020 to December 2022, there were over 8,310,000 total pageviews to COVID-related pages on Banner's website.
- Buoy App
  - Banner provided a symptom checking platform to its communities, patients went through a series of questions to determine if their symptoms were COVID influenced.
  - o From March 2020 to December 2021, 138,659 patients were triaged through the symptom checker with COVID-19 results.
- Emails were used to both inform patients of COVID related information as well encourage the adoption of telehealth services
  - Over 6 million COVID related emails were opened
  - 340,000 telehealth related emails were opened by patients in the first year of the pandemic.

Within Banner Health acute care hospitals, Banner followed state and national guidelines to expand bed capacity, to serve both COVID and non-COVID patients in our facilities. In our Arizona facilities, we expanded bed capacity so that in total we had an over 50% increase of beds in preparation for the surge of COVID-19 patients, for our Western Region facilities we had a 28% increase in beds (bed increase includes ICU and Medical Surgical beds). Since the start of the pandemic, Banner has provided care to over 43,000 patients with COVID at Urgent Care facilities, more than 38,000 with COVID in our clinics, and



nearly 94,000 with COVID as patients in our hospitals. In all Banner has served 47% of all hospitalized COVID-19 patients in the state of Arizona throughout the pandemic.

From 2020 to 2022 Banner Health infused over 25,000 monoclonal antibody doses. While the acuity of patient who received a dose of monoclonal antibodies has varied throughout the COVID-19 pandemic, those with the highest acuity were triaged to receive priority scheduling in receiving a dose.

When vaccinations became available to the public, Banner Health partnered with county and state health agencies in administering vaccines. In Banner Health's larger markets, Maricopa and Pima County Arizona, Banner worked with county partners to set up vaccination pods, where Banner employees, county employees, and volunteers worked daily for over two months to provide initial and second dose vaccines to county residents. The two vaccine pods Banner supported in Maricopa County (Arizona Fairgrounds & Sun City) administered over 190,000 vaccines, including both initial and second dose. In Pima County, Banner also supported two vaccine pods, which administered over 160,00 initial and second vaccinations. In Banner Health's Western Division Market, a different approach was used, providing vaccinations on a smaller scale through hubs and clinic visits, with nearly 48,000 vaccinations, initial and second doses, administered. Hubs were set-up to provide efficient and physically distant vaccinations in the community on a smaller scale than the Arizona locations. Internally, Banner Health mandated employees were vaccinated for COVID-19 to protect our patients and staff.

As COVID-19 moves into the *Control Phase*, Banner Health continues to provide COVID-19 focused care in our communities. Banner maintains consistent communication with county and state partners, monitoring COVID-19 in the communities. A long COVID treatment plan was developed, to provide ongoing care to COVID-19 survivors suffering from long COVID symptoms. Physicians and providers from specialties ranging from pulmonology, neurology, sleep medicine, behavioral health, and more have partnered to provide the highest quality patient care and experience to support those with long COVID symptoms.



## About Banner Behavioral Health Hospital

For nearly 40 years, Banner Behavioral Health Hospital (Banner Behavioral) in Scottsdale, Arizona, has provided nationally recognized, behavioral health care programs for children, teens and adults faced with psychiatric or chemical dependency challenges. Since opening its doors in 1980, the hospital has remained dedicated to providing safe, confidential and compassionate care. Located in central Scottsdale, Banner Behavioral offers a wide range of services for adults and adolescents who need help with psychiatric and addiction issues, including:

- Assessment and Intake Department operating 24 hours a day, 7 days a week
- Inpatient treatment programs, including Dialectical Behavioral Therapy and many other therapeutic modalities
- Detoxification and Medicated-Assisted Treatment
- Exercise and recreational therapy options, including a pool, a multi-use sport court, and an indoor gymnasium.
- Neurostimulation outpatient clinic on site providing ECT and Transcranial Magnetic Stimulation
- Intensive Outpatient Programs operated in Chandler and Scottsdale
- Banner Academy (formerly the Howard S. Gray School) located in Tempe

The staff of 38 physicians and allied health professionals, alongside 378 employees, provide personalized care, complemented by leading technology from Banner Health and resources directed at preventing, diagnosing and treating behavioral health illnesses, including substance use disorders. On an annual basis, Banner Behavioral's team of professionals see 6,652 admissions to the inpatient unit and provide care during around 950 outpatient visits.

Funds have also been designated to support our veterans and first responders to meet their treatment needs.

Banner Health's hospital-based health services offer a safe and structured setting where patients can get the highest level of care. With 156 beds, including the recent construction of a 96-bed tower (with all private rooms), Banner Behavioral is Banner's largest inpatient behavioral health facility. Disorders treated within the inpatient setting include depression, bipolar illness, thought disorders, mood disorders, anxiety disorders, dual diagnosis, and chemical dependency. In addition to the inpatient services, Banner Behavioral also offers behavioral health outpatient care for adults and teens in a variety of settings and formats. When appropriate, patients are referred to an Intensive Outpatient Program, designed to avert crisis and make the transition from a hospital setting to the home setting as smooth as possible. All programs stress family involvement, when appropriate, and are designed to help the patient and family acquire new coping skills.

Banner Behavioral continues to earn recognition for its commitment to quality care both internally and externally.



Banner Behavioral, as part of the larger Behavioral Health Service Line, continues to work with Banner's many emergency departments to expand its innovative Telepsychiatry program that allows patients and Emergency physicians to consult with a psychiatrist via a secured telemedicine link. The Telepsychiatry program is aimed at addressing a national shortage of psychiatric services, as well as streamlining the care behavioral health patients receive in the ED. Services have been expanded to include consultation for pediatric patients in rural areas of the state that would otherwise not have ready access to psychiatric care.

The Banner Academy is another unique offering that is administered by Banner Behavioral. This accredited school has provided excellent education to emotionally fragile children, and those with autism and Asperger's syndrome, for more than 30 years. The school, located in Tempe, AZ, provides a safe and nurturing place for children with special behavioral needs to thrive.

The program is specially designated for students from the 5<sup>th</sup> through the 12<sup>th</sup> grades and includes academics, adaptive physical education and life-skill courses to help prepare students for adulthood and often post-secondary education. The school is nationally accredited by Advanced ED and approved by the Arizona Department of Education. The aim of the program is to help adolescents develop their intellect, self-discipline, and self-esteem. Many of the students graduate with a high school diploma or GED.

To help meet the needs of the uninsured and underinsured community members, Banner Behavioral follows the Banner Health process for financial assistance, including financial assistance and payment arrangements. A strong relationship with the community is a very important consideration for Banner Health. Giving back to the people we serve through financial assistance is just one example of our commitment. In 2021, Banner Behavioral reported \$2.4 million in Charity Care for the community, while \$1.5 million dollars that were owed to the facility were written off as a bad debt.

## **About Maricopa County**

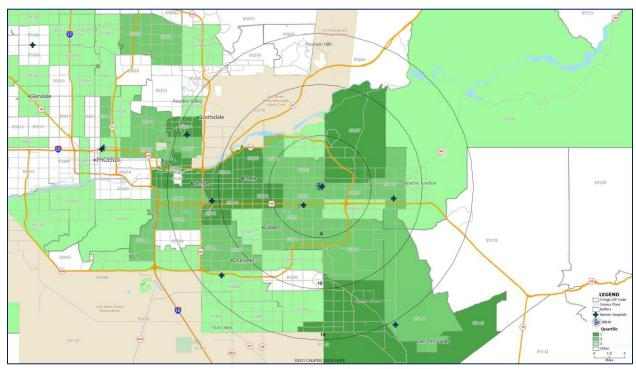
Maricopa County is the fourth most populous county in the United States. With an estimated population of four million and growing, Maricopa County is home to well over half of Arizona's residents. Maricopa County encompasses 9,224 square miles, includes 27 cities and towns, as well as the whole or part of five sovereign American Indian reservations.

The demographic area for this CHNA is Maricopa County, the common community for all partners participating in the SYNAPSE coalition collaborative. However, primary service area (PSA) information for Banner Behavioral Health Hospital will also be provided when available. Banner Behavioral Health Hospital's PSA includes the zip codes making up the top 75% of the total inpatient cases. The PSA includes all residents in a defined geographic area surrounding the hospital and does not exclude low-income or underserved populations.



## Facility Inpatient Origin by Zip Code Map

January 1, 2020 through December 31, 2020 (Top 3 contiguous quartiles = 75% of total discharges)



Source: Maptitude via ADHS, 2021



## **Community Demographics**

	BBHH PSA	<b>Maricopa County</b>
Male	49.3%	49.3%
Female	50.7%	50.7%
Age		
Ages 0-14	19.6%	19.7%
Ages 15-24	13.8%	13.4%
Ages 25-44	29.3%	27.7%
Ages 45-64	23.7%	24.0%
Ages 65+	13.7%	15.2%
Race		
American Indians	1.8%	1.6%
Asian	4.1%	3.7%
Black	5.2%	4.8%
Hispanic	24.4%	26.0%
White	64.5%	63.9%
Social & Economic Factors		
Median Household Income	\$78,433	\$67,799
No HS Diploma	10.7%	11.7%
Civilian labor force unemployed	5.1%	5.1%
Percent persons below poverty level	13.2%	12.72%
Percent uninsured	10.8%	10.91%



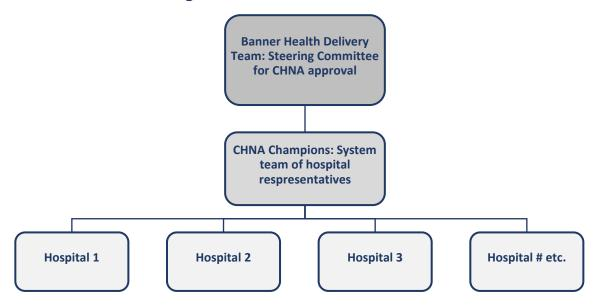
## PROCESS AND METHODS USED TO CONDUCT THE CHNA

The Patient Protection Affordable Care Act (PPACA) requirements are mirrored in the Public Health Accreditation Board's (PHAB) standard mandating that health departments participate in or conduct a community health assessment every three to five years. Other PHAB standards require health departments to conduct a comprehensive planning proceed resulting in a community health improvement plan and implement strategies to improve access to health care. Federally funded community health centers must ensure their target communities are of high need and address the shortage of health services that are occurring within these communities. The similar requirements from the IRS, PHSAM, and the federally funded health centers put forth by the United States Department of health and Human Services provides an opportunity to catalyze stronger collaboration and better shared measurement systems among hospitals, health centers, and health departments.





## Banner Health CHNA Organizational Structure



## **Primary Data**

Primary data, consists of new data that is obtained via direct means. For Banner health, primary data is created by rendering healthcare services to patients; the data includes inpatient or outpatient counts, visits, payer, etc. For the CHNA report, primary data was also collected directly from the community through surveys, focus groups, and key informant interviews.

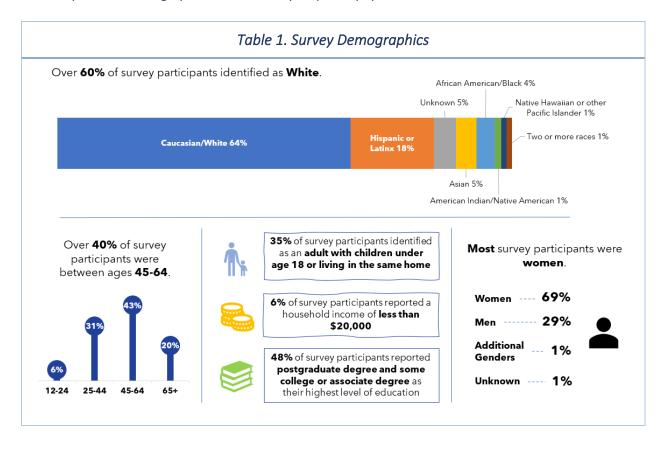
The primary data for the Community Health Needs Assessment originated from Cerner (Banner's Electronic Medical Record) and McKesson (Banner's Cost Accounting / Decision Support Tool). These data sources were used to identify the health services currently being accessed by the community at Banner locations and provides indicators for diagnosis-based health needs of the community. This data was also used to identify the primary service areas (PSA = 75%), inform the Steering Committee Appendix B, and facility champions on what the next steps of research and focus group facilitation needed to entail.



#### Community Input

SYNAPSE in partnership with Maricopa County facilities, FQHCs, and other health partners, conducted surveys and focus groups throughout 2021. The Survey, which yielded 14,380 responses was available virtually to the public and was translated into 13 languages.

Table 1: provides demographics on the survey response population





A total of 33 focus groups were held, involving 186 participants. Focus Group types ranged from Hispanic males, South Phoenix young families, expectant mothers and parents of young children, Asian/Pacific Islander seniors, and young American Indians. These meetings were also conducted via a virtual platform, participants had a \$45 financial incentive.

Data from focus groups indicated top community-identified health issues, located in the table below. Overall, mental health was the primary issues with nearly 50% of respondents affirming it was a top issue to them. This was a change from the 2019 survey, were the majority of respondents noted Alcohol/substance abuse as the top health condition.

Table 2. Top 3 Community identified Health Issues, 2021			
1 2 3			3
Top Health Issues N=14,380	Mental health issues 48%	Overweight/ obesity 40%	Alcohol/substance abuse 29%
African American/ Black	Overweight/ obesity	Mental health issues	High blood pressure or cholesterol
American Indian/ Native American	Overweight/ obesity	Mental health issues	Alcohol/ substance abuse
Asian/ Native Hawaiian/ Pacific Islander	Mental health issues	Overweight/ obesity	High blood pressure or cholesterol
Caucasian/White	Mental health issues	Overweight/ obesity	Alcohol/substance abuse
Hispanic/Latinx	Mental health issues	Overweight/ obesity	Alcohol/substance abuse
Two or more races	Mental health issues	Overweight/ obesity	Alcohol/substance abuse
Unknown/ not given	Mental health issues	Overweight/ obesity	Alcohol/substance abuse

Source: SYNAPSE Community Health Assessment Survey, 2021



Participants were also asked about barriers they experienced in seeking or accessing healthcare in their community. Due to the routine occurrence of SYNAPSE data collection for Community Health Assessments, provide pre and post COVID-19 responses to this question. Fear of exposure was the top barrier for all age groups. However, when data was segmented by insurance type, only those who were self-insured identified a fear of exposure, while the other insurance groups noted that they did not experience any barriers. Additionally, when broken out by cities within Maricopa County, residents of Gilbert did not experience barriers, regardless of insurance type, while Phoenix residents who were self-insured or covered by Medicaid noted a barrier due to fear of exposure, those who were insured by Medicare or commercial did not experience barriers.

Table 3. Top Barrier in Seeking/Accessing Healthcare by Race			
Race	2019	2021	
African American/Black	Not enough health insurance coverage		
American Indian	Difficulty finding the right provider for my care		
Asian/Native Hawaiian/Pacific Islander	Inconvenient Office Hours		
Caucasian/White	Difficulty finding the right provider for my care	Fear of exposure of COVID-19 in a healthcare setting	
Hispanic/Latinx	No health insurance coverage		
Two or more races	Not enough health insurance coverage		
Other/Unknown	Difficulty finding the right provider for my care		

Source: SYNAPSE Community Health Assessment Survey, 2019 & 2021



## **Secondary Data**

Banner Behavioral Health process for conducting their Community Health Needs Assessment CHNA) leveraged a multi-phased approach to understanding gaps in services provided to the community, as well as existing community resources. The CHNA utilized a mixed-methods approach that included the collection of secondary or quantitative data with review and input from key informants, and meetings with internal leadership. The advantage of using this approach is that it validates data by cross verifying from a multitude of sources.

Secondary data includes publicly available health statistics and demographic data. With input from stakeholders, champions, and the steering committee, additional health indicators of special interest were investigated. Comparisons of data sources were made to the county, state, and PSA if possible.

Data analytics were employed to identify demographics, socioeconomic factors, and health trends in the PSA, county, and state. Data reviewed included information around demographics, population growth, health insurance coverage, hospital services utilization, primary and chronic health concerns, risk factors, and existing community resources. Several services of data were consulted to present the most comprehensive picture of Banner Behavioral Health Hospital PSA's health status and outcomes.

Appendix A has data sources listed.

#### Top Leading Causes of Death

Banner Behavioral Health Hospital considered the top ten leading causes of death for the facility PSA (Table 4) in the secondary data review.

	Table 4. Top Leading Causes of Death in BBHH PSA
1	Cancer
2	COVID-19
3	Cardiovascular Disease
4	Chronic Lower Respiratory
5	All Drug Overdose
6	Stroke
7	All Mental & Behavioral Disorders
8	Suicide
9	Diabetes
10	Falls

Source: ADHS 2020 IP Data



#### County Health Rankings

Banner Health leveraged County Health Rankings as a guiding light in understanding how counties Banner facilities were located in did compared to other counties. County Health Rankings are, "based on a model of community health that emphasizes the many factors that influence how long and how well we live" (County Health Rankings, 2022). The Rankings use more than 30 measures that help communities understand how healthy their residents are today (health outcomes) and what will impact their health in the future (health factors)." Additionally, data is provided that indicates Areas of Strength, where the county has health data that is stronger when compared to the state data, and Areas to Explore, where the county has health data that is not meeting state level of health – this is an area where counties can focus to improve the Health Outcome rankings.

Table 5. Maricopa County Areas of Strength and Areas to Explore		
Areas of Strength	Areas to Explore	
Health Behaviors	<ul> <li>Health Behaviors</li> <li>Adult smoking</li> <li>Adult obesity</li> <li>Sexually transmitted infections</li> </ul>	
Clinical Care  • Preventable hospital stays	Clinical Care  • Uninsured	
Social & Economic Factors      High school completion     Some college     Children in poverty	Social & Economic Factors  • Violent crime  Physical Environment  • Air pollution – particulate matter	

Source: County Health Rankings, 2022

#### Health Outcomes Ranking and Map

2022 Arizona County Health Outcomes Rankings: Maricopa County ranked 1 out of 15 the counties, which is the same ranking Maricopa County had in 2019.

Health outcomes determine how healthy a county is by measuring how people feel while they are alive and how long they live. Health outcomes are influenced by health factors, which are thus influenced by programs and policies in place at the local, state, and federal levels. Health outcomes indicate whether health improvement plans are working. Listed below are the two areas that the study looked at when determining health outcomes:

- Length of Life: measuring premature death and life expectancy.
- Quality of Life: measures of low birthweight and those who rated their physical and mental health as poor. (County Health Rankings, 2022)



#### Health Factors Ranking and Map

2022 Arizona County Health Factors Rankings: Maricopa County ranked 3 out of 15 the counties, an increase from the 2019 health outcomes (4 of 15).

Health factors represent things that can be modified to improve the length and quality of life and are predictors for how healthy communities can be in the future. While there are many factors, from education to the environment in which a person lives, this study focused on the following four factors:

- Health Behaviors: rates of alcohol and drug abuse, diet and exercise, sexual activity, and tobacco use.
- Clinical Care: showing the details of access to quality of health care.
- Social and Economic Factors: rating education, employment, income, family and social support, and community safety.
- Physical Environment: measuring air and water quality, as well as housing and transit. (County Health Rankings, 2022)

## **Data Limitations and Information Gaps**

Although the data sources provide an abundance of information and insight, data gaps still exist, including determining the most appropriate depth and breadth of analyses to apply. Additional gaps include:

Table 6. Data Limitations and Information Gaps		
Data Type	Data Limitations and Data Gaps	
Primary Data	<ul> <li>Data collection hit a barrier, due to COVI-19, data was forced to be collected in a virtual format via online surveys or virtual focus groups.</li> <li>Survey respondents were under included in a few demographic areas – age of those 12-24, Hispanic ethnicity, and men.</li> </ul>	
Secondary Data	<ul> <li>Due to COVID-19 the national and state reporting cycle on public health data is behind, while normally this data has been published with a 1–2-year age, some data posted, like that of cancer incidence, was posted 5+ years ago at this time.</li> <li>2020 Census data was expected to be utilized at this time, however due to COVID and data issues from its collection process, much of the data has yet to be released.</li> <li>Behavioral Risk Factor Surveillance system (BRFSS) and American Community Surveys (ACS), both yearly national surveys were conducted in both 2019 and 2020, due to COVID-19 there were delays in data collection and reporting out.</li> </ul>	

## Prioritization of Community Health Needs

Building on Banner Health's past three CHNA reports, the steering committee and facility champions worked with Banner Health corporate planners to prioritize health needs for Cycle 4 of the CHNA. Facility



stakeholders, community members, and public health professionals were among major external entities involved in identifying health needs, which were then brought to the steering committee. Both Banner Health internal members, and external entities were strategically selected for their respective understanding of community perspectives, community-based health engagement, and health care expertise. To be considered a health need the following criteria was taken into consideration:

- The PSA had a health outcome or factor rate worse than the average county / state rate
- The PSA demonstrated a worsening trend when compared to county / state data in recent years
- The PSA indicated an apparent health disparity
- The health outcome or factor was mentioned in the focus group
- The health need aligned with Banner Health's mission and strategic priorities

Using the previous CHNAs as a tool, the steering committee reviewed and compared the health needs identified in 2022 to the previous health needs. The group narrowed the community health needs to three. It was determined that Banner Health, as a health system would continue to address the same health needs from Cycle 3, the 2019 CHNA, due to the continued impact these health needs have on the overall health of the community. These needs and the strategies to address the needs align with the shortand long-term goals the health system has, specific strategies can be tailored to the regions Banner Health serves, and the health needs can address many health areas within each of them. The graphic below lists the three health needs, and the areas addressed by the strategies and tactics.

# Improving the health of the communities we serve

- Access to and navigating healthcare services
- Access to supportive care after hospital discharge
- Access to care post-COVID
- Employee wellness
- Integrating Social Determinants of Health with Banner

### Chronic Disease Management

- •Health Literacy
- Health Management
- Diabetes and heart disease management
- Diagnosing and managing dementia
- •Ongoing care for those with long-COVID
- Preventative cancer education
- Cancer screenings

#### Behavioral Health

- Access to mental health resources
- Mental health care for those affected by COVID related experiences
- Substance and alcohol abuse and misuse prevention

#### COVID-19 in the Prioritization Process

While prioritizing needs, COVID-19 was a consistent theme that arose in all forms of primary data collection. COVID-19 has had an impact on the measurement of health needs, socioeconomic factors, facility volumes, and health behaviors to name a few. Banner Steering Committee and facility leadership determined that for Banner Health's CHNA process, rather than adding a fourth community health need,



Banner would incorporate COVID-19 into each of the three community health needs. Banner Health will continue to provide ongoing care for those affected physically and mentally by COVID-19 throughout Cycle 4 of the CHNA process.



## DESCRIPTION OF PRIORITIZED COMMUNITY HEALTH NEEDS

Banner Health has a strong history of dedication to its community and of providing care to underserved populations. The CHNA continues to help identify additional opportunities to better care for populations within the community who have special and/or unmet needs, this has only strengthened Banner's commitment to improving the health of the communities we serve. The following statements summarize each of the areas of health needs for Banner Behavioral Health Hospital and are based on data and information gathered through the CHNA process.

## Community Health Need #1: Improving the health of the communities we serve

To "Improve the health of the communities we serve", it is essential to understand the factors that affect our communities in improving their health. These factors range from insurance status, Social Determinants of Health (SDoH), utilization of hospitals and emergency departments, and access to providers, to name a few. Based on the areas of focus for this health priority SDoH, poverty level, insurance status, and access to primary care providers are covered.

Social determinants of health are the conditions in the environment where people are born, live, learn, work, play, and age that affect a wide range of health, functioning, and quality-of-life outcomes and risks (Healthy People2030 via HHS, 2022). Health People 2030 a national 10-year plan identifies public health priorities to improve the health and well-being across the United States, their key focus is SDoH. These SDoH have a foundational role in our lives, such as safe housing, racism, violence, access to nutritious foods, job opportunities, polluted air, and literacy skills. To further understand these determinants of health, they have been grouped into five key areas:

- Economic stability
- Education Access and Quality
- Health Care Access and Quality
- Neighborhood and Built Environment
- Social and Community Context

In the context of health care access and quality, Healthy People 2030 has identified a series of areas to focus on to address SDoH. These areas all reflect the foundational problem of people in the United States not getting the health care services they need. Areas of focus include: uninsured populations, PCP access, navigating health care, and preventative health (Healthy People2030 via HHS, 2022). For Healthy People 2030, the two primary objectives to address health care access and quality are listed below:

- Reduce the proportion of emergency department visits with a longer wait time than recommended
- Increase the proportion of adults who get recommended evidence-based preventative health care



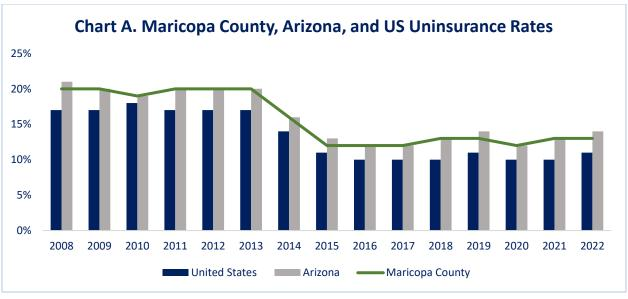
For populations in Maricopa County living under the poverty level, Maricopa County has a lower poverty level than that of Arizona and the United States. Maricopa County consistently has lower poverty levels compared to Arizona and the United States in all below listed fields. However, Arizona has a higher poverty level compared to the United States in many areas, the only population that has a lower rate of poverty in Arizona compared to the United States is Black/African Americans. Poverty level is a factor in understanding insurance type and barriers in accessing health care services.

Table 7. Populations living below the poverty level			
	United States	Arizona	Maricopa County
Population	12.8%	15.1%	11.20%
Under 18	17.5%	21.5%	15.10%
Male	11.6%	14.2%	10.40%
Female	14.0%	16.1%	12.00%
White	10.6%	13.2%	8.30%
Black/African American	22.1%	20.3%	16.00%
American Indian/Alaskan Native	24.1%	32.9%	22.80%
Asian	10.6%	12.1%	10.60%
Native Hawaiian/Pacific Islander	16.8%	16.4%	10.90%
Other	10.3%	21.1%	15.38%
Hispanic	18.3%	21.6%	16.10%

Source: Census Poverty Status in the Past 12 Months, 2021



Over a 14-year span, you can see the decrease in uninsurance rates, most notably the drop from 2013 to 2015 when the Affordable Care Act went into place. Data indicates that Arizona has a higher uninsurance rate than the United States and Maricopa County. Health insurance is recognized as a contributing factor to health outcomes, contributing to the affordability of health services and the utilization of primary care/preventative health care services (KFF, 2013).



Source: County Health Rankings, 2022

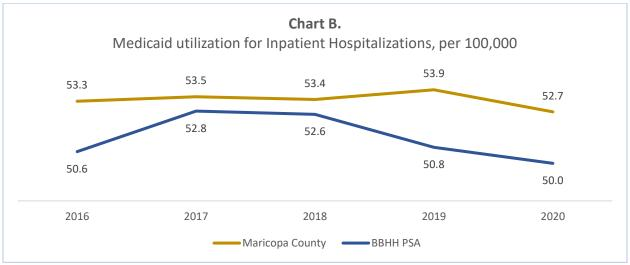
A contributing factor to health access and social determinants of health is access to a primary care provider (PCP). A PCP makes it possible for a person to get preventative health services as well as provides tools to better maintain a healthy lifestyle. In Arizona and Maricopa County, the rate of the population per primary care provider (PCP) is higher than the national rate; this means for Maricopa County residents and Arizonans, it is harder for people to find and access to a PCP than in other parts of the country.

Table 8. Primary Care Providers to the Population				
2019 2020 2021 2022				2022
United States	1,050:1	1,030:1	1,030:1	1,010:1
Arizona	1,540:1	1,500:1	1,520:1	1,500:1
Maricopa County	1,430:1	1,420:1	1,450:1	1,420:1

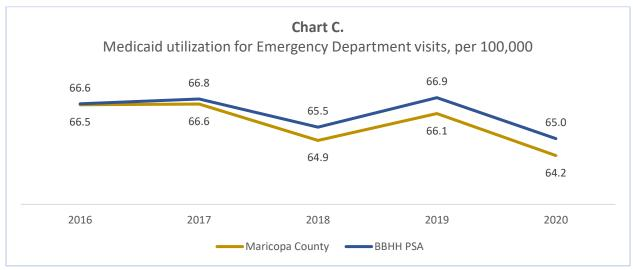
Source: County Health Rankings, 2019-2022



The rate of Emergency Department visits and admits into a hospital for those insured via Medicaid (AHCCCS in Arizona) can be used to provide context on the health behaviors and health trends of poorer populations. Medicaid was designed to provide health coverage for low-income children and families who lack access to private health insurance – the two qualifying factors include: income and health status (KFF, 2013). Health status refers to physical, mental, and intellectual abilities. In Arizona the financial qualification for Medicaid is a household of one must bring in no more than \$1,201 gross monthly income, and a household of four must bring in no more than \$2,452 gross monthly income (AHCCCS, 2022). Looking at Medicaid utilization of health services it is a way to see the trends of the effect of the economy, health related policies, and overall health behaviors on those lower income populations. When comparing Medicaid utilization trends from our primary service to the county or state, it provides an opportunity to understand if our hospitals are providing care at a higher average to Medicaid patients – and determine health strategies to provide quality care to an already at-risk population.



Source: ADHS via SYNAPSE, 2016-2020



Source: ADHS via SYNAPSE, 2016-2020



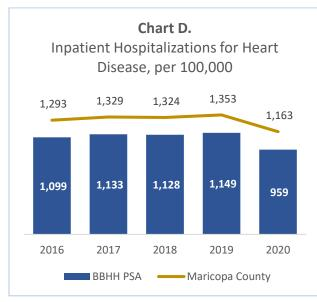
## Community Health Need #2: Chronic Disease Management

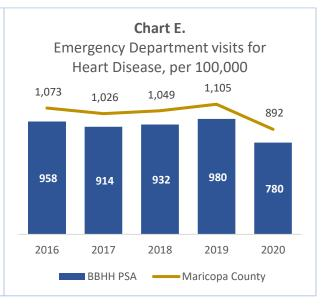
Chronic Disease was identified as another Health Priority; Banner Health decided to focus on how to support the management of chronic diseases. When looking at state, county, and hospital data the prevalence of chronic diseases was present as a top ten condition for Emergency Department visits, Inpatient admits, and incidence of death. When indicating community health concerns, many respondents identified obesity and lack of physical activity – these are both themes that are known to be correlated to chronic diseases. Access to safe places to recreate, access to affordable and healthy foods, and the financial freedom to focus on physical health are all factors that are correlated to SDoH as well as chronic disease management.

This report focuses on the utilization of the ED visits and IP admits for those with a primary diagnosis of *heart disease* or *diabetes*. These rates indicate management of disease or lack of management – leading to ED visits and IP admits. Looking at these utilization rates helps identify trends in occurrence of these chronic diseases as well as utilization of care. Overall data indicates a drop in visits for both chronic disease states in 2020 – this can be attributed to COVID-19 and the change in behaviors in accessing healthcare throughout the pandemic. For those with diabetes and chronic disease, COVID-19 put them at higher risk of a severe disease course.

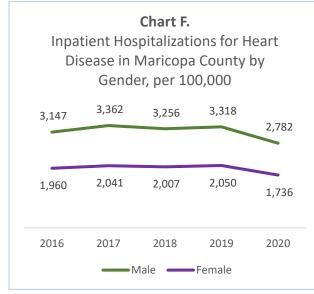


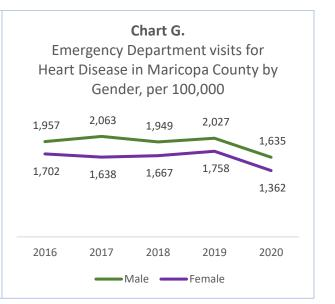
In Maricopa County, males have consistently had a higher hospitalization or Emergency Department visit rate for heart disease per 100,000 than that of females. For both genders, there was a decrease in heart disease ED and IP visits from 2019 to 2020.





Source: ADHS via SYNAPSE, 2016-2020

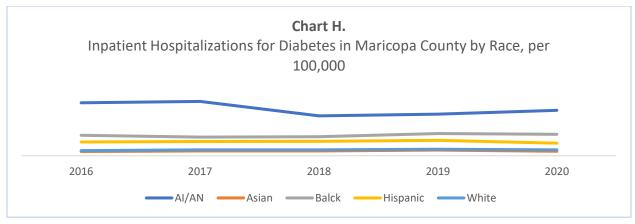




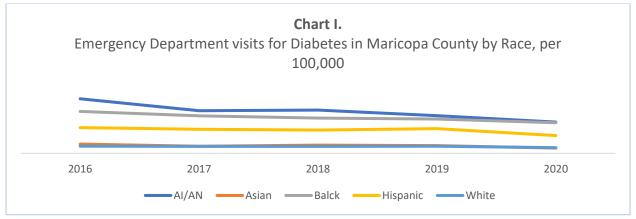
Source: ADHS via SYNAPSE, 2016-2020



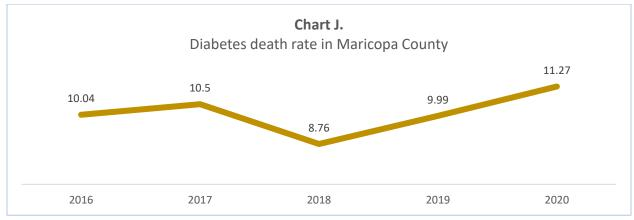
When looking at diabetes hospitalization and ED visits in Maricopa County, American Indians and Blacks consistently have a higher rate than that of Asians, Whites, and Hispanics. There is indication of better Diabetes management for American Indians through a decline in ED visits and a flattening of IP hospitalizations. Hispanics also saw a decline for both IP hospitalizations and ED visits for diabetes. From 2018 to 2020 in Maricopa County, there has been an increase in deaths attributed to diabetes.



Source: ADHS vis SYNAPSE, 2016-2020



Source: ADHS vis SYNAPSE, 2016-2020



Source: ADHS vis SYNAPSE, 2016-2020



Cancer incidence rates, age adjusted and based on a five-year average indicates a few things—higher prevalence in Arizona compared to Maricopa County, both which are lower than that of the National average. Additionally, Males consistently have a higher incidence rate of cancer than that of females. Breast cancer has a higher incidence in Maricopa County than that of Arizona. Colon & Rectal, Lung & Bronchus, and Prostate Cancer all have a higher National incidence than that of Arizona and Maricopa County, however Prostate Cancer has a higher incidence rate in Maricopa County than that of Arizona. A limitation to understanding the trends of Cancer incidence is due to COVID-19 and data collection priorities from county to federal levels.

Table 9. Maricopa County Age Adjusted Incidence Rate per 100,000 Five-Year Average (2014-2018)

///c /ca///c/age (201/ 2010)			
	US	Arizona	Maricopa County
All Cancer Sites	448.6	385.7	391.3
Females	422.7	368.5	376.7
Males	487.4	410.3	414.4
Breast (Females)	126.8	114.2	120.9
Cervical (Females)	7.7	6.5	6.5
Colon & Rectal	38.0	32.3	31.8
Females	33.4	28.1	28.2
Males	43.5	37.0	36.0
Lung & Bronchus	57.3	45.1	44.7
Females	50.8	41.6	42.0
Males	65.7	49.2	48.3
Prostate (Males)	106.2	79.6	84.3

Source: National Cancer Institute, CDC, 5-Year Average



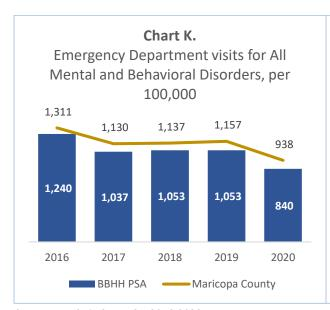
## Community Health Need #3: Behavioral Health

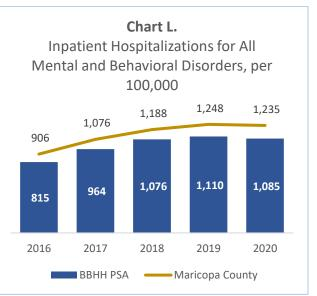
Community feedback gathered through surveys and focus groups indicated a rise in Behavioral Health as a primary concern. Specific behavioral health concerns that were highlighted by participants include mental health issues and alcohol/substance abuse. An outcome of the COVID-19 Pandemic has been a rise in the focus of health care provider mental health – a result of the emotional and psychological trauma of providing care to patients with COVID-19. The occurrence of burnout for physicians and nurses, manifesting through anxiety, depression, and stress has been attributed to COVID-19 and the pressures put on them to treat patients battling COVID-19 (Sung, Chen, Fan, et al. 2021). Measures to understand the prevalence of behavioral health concerns in Maricopa County include *Mental and Behavioral Health Disorders* and *Opioid Drug Use*.



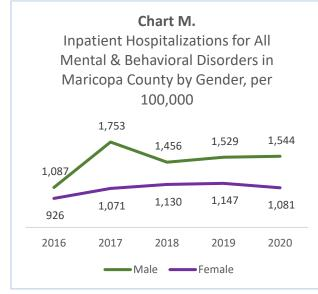
Mental health disorders are prevalent throughout the world, one in eight people in the world live with a mental disorder, anxiety and depressive disorders being the most common (Institute of Health Metrics and Evaluation, 2022). "A mental disorder is characterized by a clinically significant disturbance in an individual's cognition, emotional regulation, or behavior." (WHO, 2022) It is estimated that there was an over 25% increase in anxiety and depressive disorder in 2020 because of the COVID-19 pandemic (WHO – Mental Health and COVID-19,2022).

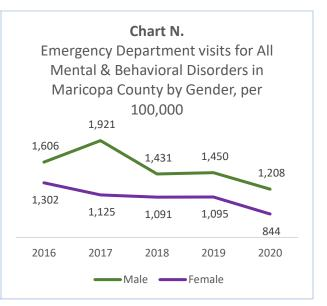
Maricopa County saw a leveling out in IP Hospitalizations attributed to all mental and behavioral disorders and a decline in ED Visits from 2019 to 2020. These trends are similar when broken out by gender, males having a higher incidence rate compared to females.





Source: ADHS via SYNAPSE, 2016-2020





Source: ADHS via SYNAPSE, 2016-2020

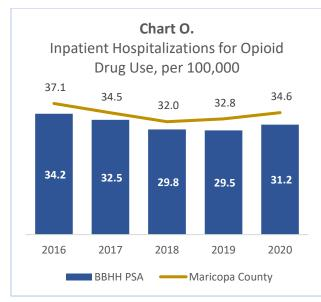


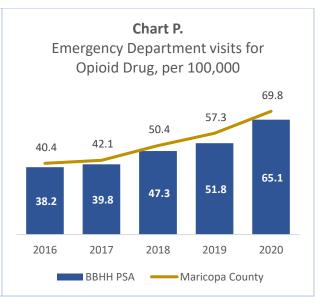
Opioid use disorder and addiction continues to be at epidemic levels in the United States and world. In the United States, three million people suffer from opioid use disorder, with more than 500,000 people dependent on heroin alone (Azadfard, Hecker, Leaming, 2022). Nationally, the response ranges state to state and county to county — with communities enacting prescription drug monitoring programs and communities providing naloxone access for overdoses. States have begun to tackle the financial impact of opioid use disorder through legal action against pharmaceutical companies — applying the financial wins to addressing the opioid use problems in their communities. Measuring opioid misuse in hospitals and communities is a way to understand the rate of prevalence of opioid abuse that leads to hospital visits and admits.

Opioid drug use saw a dramatic increase from 2018 to 2020 in Maricopa County Emergency Department visits, and a leveling out for IP visits attributed to opioid drug use. Segmentation of this data shows a dramatic increase from 2019 to 2020 for Emergency Department visits by gender in Maricopa County. Drug overdoses increased at a higher age-adjusted rate in Arizona compared to the national rate from 2019 to 2020.

Table 10. Drug Overdose Rates per 100,000		
2019 Age-Adjusted 2020 Age-Adjusted		2020 Age-Adjusted
United States	21.6	28.3
Arizona	26.8	35.8

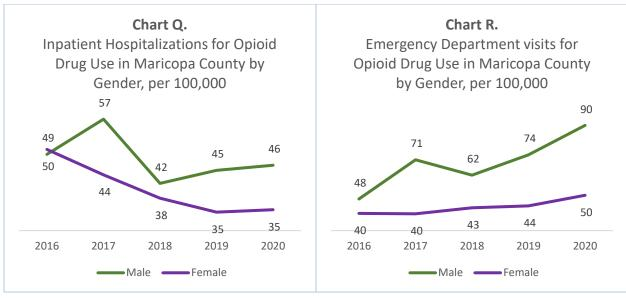
Source: CDC, Drug Overdose, 2019-2020





Source: ADHS via SYNAPSE, 2016-2020





Source: ADHS via SYNAPSE, 2016-2020

#### Needs Identified but Not Prioritized

Additional needs identified through data collection and community input were age related health concerns, aging problems, cancer, and access to healthy foods. In many of Banner's facilities a high percentage of the aged population is served, as a result tactics have been developed that acknowledge and address concerns of the aged populations. It was determined to group cancer into Chronic Disease Management as opposed to having it stand along Significant Health Need, as a result a specific strategy has been developed to educate and create access to cancer screenings.

COVID-19 remains an ongoing health concern in many communities. While Banner Health decided to not develop a Significant Health Need that is specific to COVID-19, health priorities have been developed that are related to the effects of COVID-19 and have developed tactics to address these health priorities.



## 2019 CHNA FOLLOW-UP AND REVIEW

The link to the 2019 report and implementation strategies was posted on the Bannerhealth.com website and made widely available to the public. Over the past three years Banner Health has monitored its Community Feedback email account and responded to emails in a timely manner. Comments can be sent to CHNA.CommunityFeedback@bannerhealth.com.

Table 11 has a summary of topics of emails received since 2019, all emails were responded to in a timely manner with answers or directions on where to receive an answer.

Table 11. Community Feedback Summary		
Submission Year	Message Topics	
2019	Topics covered getting access to communication regarding community wellness events, community outreach and assistance programs, senior center programs and food delivery programs, as well as guidance on smoking cessation, and how to become a volunteer at a Banner Health facility.	
2020	Topics covered guidance on scheduling an appointment, support in identifying substance abuse treatment centers, schools reaching out to support hospitals during the pandemic, guidance on COVID protocol once diagnosed, community event participation, direction on how to be a volunteer at Banner Health, smoking cessation, and communication on health mobile events.	
2021	Topics covered information on how to get a mentally unstable person the health support they need, how to navigate COVID hospital and clinic protocols, where to donate blood, navigation of insurance, and how to schedule a COVID-19 vaccine appointment.	
2022	Topics covered smoking cessation, scheduling a doctors appointment, what hospital protocol was pertaining to partners being with the mother during delivery, as well as a positive review on the quality of food during recovery.	



Table 12 indicates what actions have been taken by Banner Behavioral Health Hospital since the cycle 3 CHNA Implementation Strategies were approved by the Banner Board December 2019. COVID-19 has had an ongoing impact on Banner Behavioral Health Hospital Strategies and Tactics due to the impact it had on overall system health priorities and focus. Data collection and monitoring had gaps in the data collected for certain tactics, and in some cases, data was no longer collected or focused on by Banner Health.

Table 12. Maricopa County Implementation Strategies Outcomes	
Strategies	Outcomes
Significant Health Need: Access to Card	e
Strategy #1: Increase access points for primary care services	<ul> <li>Employed additional Primary Care Providers and Advanced Practice Providers to increase access to care.</li> <li>Support over 1.5k children through mobile clinics and inschool health clinics.</li> </ul>
Strategy #2: Increase access to ambulatory care settings.	<ul> <li>Grew access to ambulatory services for our community through Urgent Care, Ambulatory Surgical Centers, and Physical Therapy.</li> <li>Provided more Urgent Care, Physical Therapy, and Ambulatory Surgical Center locations to the community, increasing access to care points.</li> </ul>
Strategy #3: Deploy care models and tools that improve affordability of care for Banner Health Network members.	<ul> <li>Promoted access to Banner Medical Group, to reduce utilization of the Emergency Room</li> <li>Identified 22 core measures for annual wellness visits to set quality measures – including chronic disease management, cancer screenings, and immunizations.</li> </ul>
Significant Health Need: Chronic Disea	se Management (Diabetes/Heart Disease/Cancer)
Strategy #1: Continue to improve the coordination of care for patients with chronic disease diagnosis	<ul> <li>Utilized pharmacists to assist in chronic disease management via telephone consultations.</li> <li>Offer cancer screenings through clinics.</li> <li>Provided education and assistance with medication adherence, including cost of medication.</li> </ul>
Strategy #2: Growth of preventative care and wellness programs in the communities we serve.	<ul> <li>Provided Medicare Advantage Wellness visits through deploying MDs, NPs, and PAs.</li> <li>Offered same day mammography access in ambulatory settings (health centers and Imaging locations).</li> </ul>
Strategy #3: Continued enhancement of measurement /oversight of clinical quality measures for chronic disease patients.	<ul> <li>Decreased hypertension through an increase in clinical measures for BP control.</li> <li>Monthly clinical performance meetings focusing on diabetes and hypertension for Quality Improvement.</li> </ul>



Table 12. Maricopa County Implementation Strategies Outcomes								
Strategies Outcomes								
Significant Health Need: Behavioral Health								
Strategy #1: Provide services to increase awareness and access to address general psychiatric health needs.	<ul> <li>Continue to partner with community outpatient behavioral health providers to provide coordinated care.</li> <li>Encouraged patients to get initial behavioral screenings in the Emergency Department.</li> <li>Utilized psychiatric telehealth services in market to continue to offer care in COVID environment.</li> </ul>							
Strategy #2: Utilize internal and external resources to address opioid addiction in Banner Health communities.	<ul> <li>Provided an average of 1.4k addiction assessments yearly.</li> <li>Implemented a system wide primary care strategy to identify opioid use disorder.</li> </ul>							
Strategy #3: Utilize internal and external resources to improve clinical quality for suicide, depression patients in Banner Health communities.	<ul> <li>Working to be a "Zero Suicide" health system, where all non-clinical hospital employees are trained to Question, Persuade, and Respond when interacting with a person having a suicidal crisis.</li> <li>Provided depression screenings during Clinic Appointments.</li> </ul>							



# APPENDIX A. LIST OF DATA SOURCES

# **Primary and Secondary Data Sources**

- Stratasan via ESRI Demographic
- Stratasan via ESRI Insurance Estimates
- County Health Rankings, 2021
- County Health Rankings, 2019
- Vital Statistics (birth and death) -- obtained from the Arizona Department of Health Services (ADHS). Data analysis completed by MCDPH Office of Epidemiology staff

# References

Azadfard M, Huecker MR, Leaming JM. Opioid Addiction. [Updated 2022 Sep 9]. StatPearls Publishing; 2022 Jan-. Source: https://www.ncbi.nlm.nih.gov/books/NBK448203/

AHCCCS (2022). Arizona Health Cre Cost Containment System – Who Can Receive Services. Source: https://www.azahcccs.gov/Members/GetCovered/Categories/adults.html

Boothe, Sinha, Bohm, & Yoon (2013). Community health assessment for population health improvement; resource of most frequently recommended health outcomes and determinants. Centers for Disease Control and Prevention (U.S.), Office of Surveillance, Epidemiology, and Laboratory Services.

Evans, R. G., & Stoddart, G. L. (1990). Producing health, consuming health care. Social Science and Medicine, 31, 1347-1363.

Healthy People 2030, U.S. Department of Health and Human Services, Office of Disease Prevention and Health Promotion. Retrieved [date graphic was accessed], from: <a href="https://health.gov/healthypeople/objectives-and-data/social-determinants-health">https://health.gov/healthypeople/objectives-and-data/social-determinants-health</a>

Kindig, D., & Stoddart G. (2003). What is population health? American Journal of Public Health. 93, 380-383.

Paradise, Garfield (2013). What is Medicaid's Impact on Access to Care, Health Outcomes, and Quality of Care? Setting the Record Straight on the Evidence. Kaiser Family Foundation. Source: <a href="https://www.kff.org/report-section/what-is-medicaids-impact-on-access-to-care-health-outcomes-and-quality-of-care-setting-the-record-straight-on-the-evidence-issue-brief/">https://www.kff.org/report-section/what-is-medicaids-impact-on-access-to-care-health-outcomes-and-quality-of-care-setting-the-record-straight-on-the-evidence-issue-brief/</a>

Sung C, Chen C, Fan C, et al. Mental health crisis in healthcare providers in the COVID-19 pandemic: a cross-sectional facility-based survey. BMJ Open 2021;11:e052184. doi: 10.1136/bmjopen-2021-052184 World Health Organization (2022). Mental Disorders. Source: <a href="https://www.who.int/news-room/fact-sheets/detail/mental-disorders">https://www.who.int/news-room/fact-sheets/detail/mental-disorders</a>

World Health Organization (2022). Mental Health and COVID-19: Early Evidence of the pandemic's impact. Source: https://www.who.int/publications/i/item/WHO-2019-nCoV-Sci Brief-Mental health-2022.1



# Focus Groups: Discussion Schedules and Questions

# 2019 Focus Group Schedule

# Cycle 1

Date	Time	Population	Location
4/8 (Mon.)	6:00pm – 8:00pm	Native American Adult Males [n = 8]	Native American Fatherhood & Families Association (460 N. Mesa Dr, Suite 115, Mesa, AZ)
4/16 (Tues.)	10:00am – 12:00pm	Homeless Males over 60 [n = 10]	St. Vincent de Paul (420 W. Watkins Rd., Phoenix, AZ)
4/17 (Wed.)	6:00pm -8:00pm	Native American	Mesa Public Schools
& 5/16 (Thurs.)	& 5:30pm-7:30pm	Adults [n = 17]	(1025 N. Country Club, Mesa, AZ) & Native Health (East Valley) (777 W. Southern Ave., Building C, Mesa, AZ)
4/18 (Thurs.)	10:30am - 12:30pm	Homeless Women with Children [n = 15]	UMOM (3333 E. Van Buren St., Phoenix, AZ)
4/18 (Tues.)	5:30pm - 7:30pm	African American Males [n = 7]	Hatton Hall (34 E. 7 <sup>th</sup> St., Tempe, AZ)
4/23 (Tues.)	4:30pm - 6:30pm	LGBTQI Adults [n = 7]	Southwest Center for HIV/AIDS (Parson's Center) (1101 N. Central Ave, Phoenix, AZ)
4/24 (Wed.)	6:00pm – 8:00pm	Homeless Youth (14-21) [n = 7]	Native American Connections/HomeBase (931 E. Devonshire, Phoenix, AZ)
4/25 (Thurs.)	12:30pm- 2:30pm	Adults over 60 (New Retirees) [n = 13]	Ahwatukee Foothills Family YMCA (1030 E. Liberty Lane, Phoenix, AZ)
4/26 (Fri.)	10:30am- 12:30pm	New Parents [n = 7]	Adelante Healthcare – WIC Office (1705 W. Main St., Mesa, AZ)
4/27 (Sat.)	10:30am- 12:30pm	Homeless Veterans [n = 15]	MANA House (2422 W. Holly St., Phoenix, AZ)
4/29 (Mon.)	6:00pm - 8:00pm	Parents of Children with Special Health Needs [n = 9]	Ignacio Conchos Elementary School (1718 W. Vineyard Rd., Phoenix, AZ)
4/30 (Tues.)	6:00pm - 8:00pm	Parents of Children with Special Health Needs [SPANISH; n = 7]	Ignacio Conchos Elementary School (1718 W. Vineyard Rd., Phoenix, AZ)
5/4 (Sat.)	10:30am – 12:30pm	Filipino Adults [n = 8]	Chandler Community Center (125 E. Commonwealth Ave., Chandler, AZ)
5/14 (Tues.)	5:30pm - 7:30pm	Veterans [n = 7]	Tanner Community Development Corporation (700 E. Jefferson St., Phoenix, AZ)
5/16 (Wed.)	8:30am- 10:30am	New Parents [SPANISH; n = 11]	Moon Mountain Elementary School (13425 N. 19 <sup>th</sup> Ave, Phoenix, AZ)



# Cycle 2

Date	Time	Population	Location
4/8 (Mon.)	6:00pm - 8:00pm	Native American Adult Males [n = 8]	Native American Fatherhood & Families Association (460 N. Mesa Dr, Suite 115, Mesa)
4/16 (Tues.)	10:00am – 12:00pm	Homeless Males over 60 [n = 10]	St. Vincent de Paul (420 W. Watkins Rd., Phoenix)
4/17 (Wed.) & 5/16 (Thurs.)	6:00pm -8:00pm & 5:30pm-7:30pm	Native American Adults [n = 17]	Mesa Public Schools (1025 N. Country Club, Mesa, AZ) & Native Health (East Valley) (777 W. Southern Ave., Mesa)
4/18 (Thurs.)	10:30am - 12:30pm	Homeless Women with Children [n = 15]	UMOM (3333 E. Van Buren St., Phoenix)
4/18 (Tues.)	5:30pm - 7:30pm	African American Males [n = 7]	Hatton Hall (34 E. 7 <sup>th</sup> St., Tempe)
4/23 (Tues.)	4:30pm - 6:30pm	LGBTQI Adults [n = 7]	Southwest Center for HIV/AIDS (Parson's Center) (1101 N. Central Ave, Phoenix)
4/24 (Wed.)	6:00pm - 8:00pm	Homeless Youth (14-21) [n = 7]	Native American Connections/HomeBase (931 E. Devonshire, Phoenix, AZ)
4/25 (Thurs.)	12:30pm- 2:30pm	Adults over 60 (New Retirees) [n = 13]	Ahwatukee Foothills Family YMCA (1030 E. Liberty Lane, Phoenix)
4/26 (Fri.)	10:30am- 12:30pm	New Parents [n = 7]	Adelante Healthcare – WIC Office (1705 W. Main St., Mesa)
4/27 (Sat.)	10:30am- 12:30pm	Homeless Veterans [n = 15]	MANA House (2422 W. Holly St., Phoenix, AZ)
4/29 (Mon.)	6:00pm - 8:00pm	Parents of Children with Special Health Needs [n = 9]	Ignacio Conchos Elementary School (1718 W. Vineyard Rd., Phoenix, AZ)
4/30 (Tues.)	6:00pm - 8:00pm	Parents of Children with Special Health Needs [SPANISH; n = 7]	Ignacio Conchos Elementary School (1718 W. Vineyard Rd., Phoenix, AZ)
5/4 (Sat.)	10:30am – 12:30pm	Filipino Adults [n = 8]	Chandler Community Center (125 E. Commonwealth Ave., Chandler, AZ)
5/14 (Tues.)	5:30pm - 7:30pm	Veterans [n = 7]	Tanner Community Development Corporation (700 E. Jefferson St., Phoenix, AZ)
5/16 (Wed.)	8:30am- 10:30am	New Parents [SPANISH; n = 11]	Moon Mountain Elementary School (13425 N. 19th Ave, Phoenix, AZ)



# Cycle 3

Date	Time	Population	Location
10/16 (Wed.)	1:00 pm – 3:00 pm	Native Americans - Young adults (19-24)	ASU Discovery Hall 250 E Lemon St. Tempe 85281
10/17 (Thurs.)	10:00 am – 12:00 pm	Immigrants/Refugee/Asylum Seekers - Congolese	IRC 4425 W Olive #400 Glendale 85302
10/17 (Thurs.)	1:30 pm – 3:30 pm	Asian Americans - South and southeast Asia [n = 29]	Asian Pacific Community in Action-IACRF Hall 2809 W Maryland Phoenix 85017
10/22 (Tues)	4:00 pm – 6:00 pm	LGBTQ - Young adults (19-24)	<b>One.n.ten</b> 931 #202 Phoenix 85004
10/28 (Mon.)	11:00 am – 1:00 pm	Homeless - Young adults (19- 24)	Homebase 931 E Devonshire Phoenix 85014
11/1 (Sat.)	1:00 pm – 3:00 pm	Youth Focus Groups (14 - 18) - African Americans 1	Ironwood Library 4333 E Chandler Phoenix 85048
11/5 (Tues.)	10:00 am – 12:00 pm	Adults over 65 - Hispanic/Latino [n = 6]	Gila Bend Family Resource Center 303 E Pima St, Gila Bend, AZ 85337
11/6 (Wed.)	5:30 pm – 7:30 pm	People Living with Special Healthcare Needs - Parents/caregivers	<b>Sunset Library</b> 4930 W Ray, Chandler
11/7 (Thurs.)	12:00 pm – 2:00 pm	Adults over 65 - African Americans [n = 12]	Muriel Smith Center 2230 W Roeser Rd, Phoenix 85041
11/7 (Thurs.)	5:00 pm – 7:00 pm	African Americans- Young adults (19-24) [n = 4]	Muriel Smith Center 2230 W Roeser Rd, Phoenix 85041
11/12 (Wed.)	5:00 pm – 7:00 pm	Youth Focus Groups (14-18) - Homeless	UMOM 2344 E Earll Drive
11/13 (Wed.)	8:30 am - 10:30 am	Youth Focus Groups (14 - 18) - Hispanic	Natalie's room North High School 1101 E Thomas Phoenix 85014
11/13 (Wed.)	4:00 pm - 6:00 pm	People who have been previously incarcerated – combined	Black Canyon building 2445 W Indianola
11/13 (Wed.)	5:00 pm – 7:00 pm	Youth Focus Groups (14 - 18) - Native American	Seewa Tomteme Community Center 8066 S Avenida del Yaqui Guadalupe 85283



#### 2019 Focus Group Questions

For the purposes of this discussion, "community" is defined as where you live, work, and play.

#### **Opening Question (5 minutes)**

To begin, why don't we go around the table and say your name (or whatever you would like us to call you) and what community event brings everybody out? (such as: festival, school play, sporting event, parade; what brings all the people together for fun)

## **General Community Questions (15 minutes)**

I want to begin our discussion today with a few questions about health and quality of life in your community.

- 1. What does quality of life mean to you?
- 2. What makes a community healthy?
- 3. When thinking about health, what are the greatest strengths in your community?
- 4. What makes people in the community healthy?
  - a. Why are these people healthier than those who have (or experience) poor health?

#### **Community Health Concerns (15 minutes)**

Next, let's discuss any health issues you have in your community.

- 5. What do you believe are the 2-3 most important issues that should be addressed to improve health in your community? [Prompt ask this if it does not come up naturally]
  - i. What are the biggest health problems/conditions in your community?
  - ii. Do other communities in this area have the same health problems?
- 6. A) What makes it hard to access healthcare for people in your community? [Prompt ask this if it does not come up naturally]
  - i. Are there any cost issues that keep you from caring for your health? (such as copays or high-deductible insurance plans)
  - ii. If you are uninsured, do you experience any barriers to becoming insured?
  - iii. If you do not regularly seek care, are there provider concerns that keep you from caring for your health? (prompt ask if there are concerns about providers not identifying with them)
  - B) How do these barriers affect the health of your community? Your family? Children? You?
- 7. For this question, think about the last year. Was there a time when you or someone in your family needed to see a doctor but could not? Did anything keep you from going?



#### **Community Health Recommendations (15 minutes)**

As the experts in your community, I would like to spend this final part of the focus group discussion talking about your ideas to improve community health.

- 8. What are some ideas you have to help your community get or stay healthy? To improve the health and quality of life?
- 9. A) What else do you (your family, your children) need to maintain or improve your health? [Prompt ask this if it does not come up naturally]
  - i. Services, support or information to manage a chronic condition or change health behaviors such as smoking, eating habits, physical activity, or substance use
  - ii. Preventative services such as flu shots, screenings or immunizations
  - iii. Specialty healthcare services or providers (such as heart doctors or dermatologists)
  - B) What health services do you or your family need that aren't in your community?
- 10. What resources does your community have/use to improve your health? [Prompt ask this if it does not come up naturally]
  - i. Why do you use these particular services or supports?

# **Ending Question (5 minutes)**

11. Is there anything else related to the topics we discussed today that you think I should know that I didn't ask or that you have not yet shared?

#### Facilitator Summary & Closing Comments (5-10 minutes)

Let's take a few minutes to reflect on responses you provided today. We will review the notes we took and the themes we observed. This is your opportunity to clarify your thoughts or to provide alternative responses. [Co-facilitator provides a brief summary of responses for each of the questions or asks clarifying questions if she thinks she may have missed something.]

Thank you for your participation in this focus group meeting. You have all raised a number of great issues for us to consider. We will look at what you have told us and use this information to make recommendations to area hospitals and the Maricopa County Department of Public Health



# 2021 COVID-19 Focus Group Schedule

FG#	Date	Region	Group (Location/provider)	Number
1	2/16/2021	SE	I-HELP Chandler	8
2	2/17/2021	Central	Native Health- Phoenix	8
3	2/18/2021	NE	Paiute - South Scottsdale	4
4	2/18/2021	SE	Native Health - Mesa	5
5	2/25/2021	NW	Sun Health - NW Valley	5
6	3/02/2021	NW	Sun Health - NW Valley	5
7	3/10/2021	South Central	South Mountain	6
8	3/12/2021	NW	Family Resource Center –English	6
9	3/19/2021	NW	Family Resource Center-Spanish	5
10	3/24/2021	SW	Gila Bend - English	8
11	3/26/2021	SW	Gila Bend - Spanish	6
12	3/29/2021	NE	Paiute, S. Scottsdale – Spanish - 9am	8
13	3/29/2021	NE	Paiute, S. Scottsdale – Spanish -11:30	6
14	3/30/2021	South Central	South Phoenix (AA/Black)	6
15	4/07/2021	SE	Gilbert - AZCEND Moms Club Gilbert	6
16	4/26/2021	South Central	S Phoenix Young Parents	5
17	5/10/2021	SE	African American/Black Women 85048	5
18	5/12/2021	South Central	Parents w/minors living home 85041	4
19	5/14/2021	*	Asian Americans 65+	8
20	5/16/2021	NW	Parents of Young Children 85086	4
21	5/17/2021	*	Hispanic/Latino Men	6
22	5/17/2021	*	Asian Americans	7
23	5/20/2021	*	Racial/Ethnic Minority Young Adults	7
24	5/27/2021	*	Guadalupe	6
25	6/01/2021	*	LGBTQIA+ Community Members	3
26	6/02/2021	*	Veterans	5
27	6/04/2021	*	Parents with Young Children	8
28	6/07/2021	*	Expectant Mothers & Parents of	5
			Young Children	
29	6/08/2021	*	Young Adults	5
30	6/09/2021	*	Seniors & Veterans	2
31	6/11/2021	*	Central Phoenix residents	10
32	6/14/2021	*	Immigrants - Spanish	4
33	6/14/2021	*	Refugees - Advocates	4
Total P	articipants			186

<sup>\*</sup> Community members participated from various regions of Maricopa County



#### 2021 COVID-19 Focus Group Questions

#### A. Information about COVID-19

Let's start our conversation about how COVID-19 has affected you and your family.

- 1. How has COVID-19 affected you and your family?
- 2. What do people close to you (e.g., your family/friends) say about the COVID-19 vaccine?
  - a. What about your neighbors? Faith/religious leaders or faith community?
  - b. PROBE: And what about schools (if applicable)? Colleagues? Employers? Medical professionals? How has COVID-19 affected you differently because of your race or ethnicity?
- 3. Where have you seen information about the COVID-19 vaccine?
  - a. PROBE: Word of mouth? TV? Radio? Social media (e.g., Facebook, Twitter, text message sources)? Online sources?
  - b. Where are some places you've noticed health messages in general?
    - i. PROBE: Grocery store? Shopping stores (e.g., Walmart, Costco, Walgreens, CVS)? Doctor's office? Health clinic? Community/faith-based organization? Other?
  - c. What kind of messaging are you seeing? What do you think of these messages? Do you think they reach Arizona's communities?
- 4. Who do you trust and/or rely on information or updates about the COVID-19 vaccine?
  - a. PROBE: Why do you trust this person/s?
  - b. PROBE: Who don't you trust? Why?
- 5. Is there anything about COVID-19 or vaccine that you want to know more about?
  - a. PROBE: Why would you like to know this information?
  - b. PROBE: How would you like to receive this information?
  - c. PROBE: Language preference? Radio? TV? Pamphlets?
- 6. Where do you usually go to get health care or for your health needs?
  - a. PROBE: Urgent care? Hospital/ER? Clinic? Telehealth?
- 7. What thoughts do you have on preventing COVID-19?
  - a. Where did you get that information?

#### B. Intent to get vaccinated against COVID-19

The following questions are about your intentions to get vaccinated against COVID-19 when a vaccine becomes available to the general public.

- 1. What do you think about a COVID-19 (Pfizer vaccine? Moderna? Johnson & Johnson)?
  - a. PROBE: What are some reasons you think that (about each)?
- 2. What are some reasons why you and/or your family did/ would get vaccinated for COVID-19?



- a. PROBE: Where would you go?
- 3. What concerns do you have about getting vaccinated for COVID-19?
  - a. \*\*NOTE: List concerns and probe ex. "I don't know what is in the vaccine?" ASK: What do you think is in it? What have you heard?
  - b. PROBE: What concerns do you have about elders getting vaccinated for COVID19?

    Children?
- 4. In your opinion, what barriers do you think there may be to get vaccinated against COVID-19 (e.g., cost)?
  - PROBE: perhaps you've already had the vaccine?
- 5. What challenges do you, your family, and/or your community have in getting the COVID19 vaccine?

#### C. Communication and Messaging

Now let's discuss communication about COVID-19 and messaging.

- 1. What information would your reluctant family/friends need before getting the vaccine?
- 2. What are some ways we can communicate updates on "COVID-19 vaccines and research information" specifically to [BLACK, INDIGENOUS, HISPANIC/LATINO] communities?
  - a. PROBE: What are some things that may work?
- 3. What ways could community leaders build and maintain trust with your community [or BLACK, INDIGENOUS, HISPANIC/LATINO] communities?
- 4. What kind of messaging would you or your community need to know the vaccine is safe?
- 5. Do you think COVID has affected different groups of people differently? (Why do you think this is and how do you think we could we improve this situation?)

#### D. Final Wrap Up Question

- 1. At this time, what do you and your family need to maintain or improve your health?
- 2. Is there anything else related to the topics we discussed today that you think I should know that I didn't ask or that you have not yet shared?

# Maricopa County Community Health Needs Assessment Survey

### *2019 Survey*

The purpose of this brief survey is to get your opinion about issues related to community health and quality of life here in Maricopa County. Information collected in this survey will be kept confidential and used only in combination with others participating in the survey. No personal identifying information will be collected. Your feedback will be used to help guide future community health improvement planning



efforts. Thank you for supporting your community. This survey should take about 10 minutes. If you have questions about the survey or need it provided in an alternative format, please visit <a href="http://www.MaricopaHealthMatters.org">http://www.MaricopaHealthMatters.org</a>.

In this survey, "community" is defined as the areas where you work, live, learn and/or play.								
1.	In general, how w	ould you rate y Fair	our physical health?	Very Good	Excellent			
	7 001	i dii	Good	very dood	Excellent			
2.	How would you rathink?	te your menta	health, including you	ır mood, stress level	, and your ability to			
	Poor	Fair	Good	Very Good	Excellent			
3.	How often are you Never	ı able to get th	e services you need to Sometimes	•	ntal health? Ilways			
4.	On a monthly basi and housing?	s, do you have	enough money to pay	/ for essentials such	as food, clothing			
	Never		Sometimes	A	llways			
5.	•	y, do people tro	ust one another and lo					
	Never		Sometimes	Д	llways			
6.	6. On a monthly basis, do you have enough money to pay for health care expenses (e.g. doctor bills, medications, etc.)?							
	Never		Sometimes		Always			



7.	How do you pay for (Check all that apply	-	health care (includi	ng m	edications, dental a	nd h	ealth treatments)?
	Health insurance purchased on my own or by family member		Health insurance purchased/provided through employer		I do not use health care services		Indian Health Services
	Medicaid/AHCCCS		Medicare		Travel to a different country to afford health care		Use free clinics
	Use my own money (out of pocket)		Veterans Administration		Other:		
8.	What are the bigges	t ba		alth	-	nity?	(Check up to 3.)
	Childcare		Difficulty finding the right provider for my care		Distance to provider		Inconvenient office hours
	No health insurance coverage		Not enough health insurance coverage		Transportation to appointments		Understanding of language, culture, or sexual orientation differences
	Other:						
9.	What are the greate	st st	rengths of your com	mun	ity? (Check all that a	pply	.)
	Ability to communicate with city/town leadership and feel that my voice is heard		Accepting of diverse residents and cultures		Access to affordable after school activities		Access to affordable childcare
	Access to affordable healthy foods		Access to affordable housing		Access to community classes and trainings		Access to cultural events
	Access to fitness programs		Access to good schools		Access to jobs & healthy economy		Access to medical care
	Access to mental health services		Access to parks and recreation sites		Access to public libraries and community centers		Access to public transportation
	Access to religious or spiritual events		Access to safe walking and biking routes		Access to services for seniors		Access to social services for residents in need or crisis

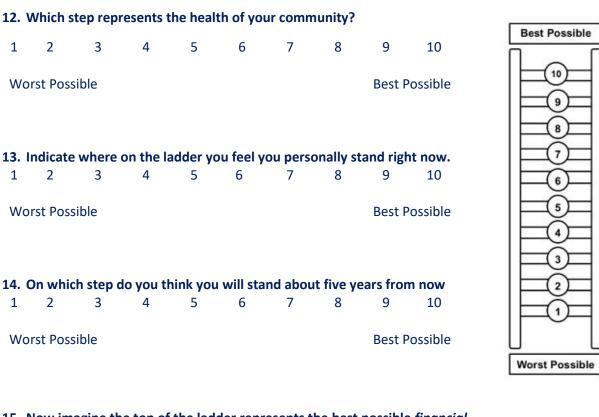


	Access to substsance abuse treatment services		Access to support networks such as neighbors, friends, and family		Clean environment and streets		Good place to raise children
	Low crime/safe neighborhoods		Other:				
	Which health condit wellness? (Check up		_	npac	t on your community	r's o	verall health and
	Alcohol/Substance abuse		Anorexia/bulimia and other eating disorders		Arthritis		Autism
	Cancers		Chronic stress		Chronic pain		Dementia/Alzheimer's
	Dental problems (oral health)		Diabetes		Food allergies/anaphylaxis		Heart disease and stroke
	High blood pressure or cholesterol		HIV/AIDS		Lung disease (asthma, COPD, emphysema)		Vaccine preventable diseases such as flu, measles, and pertussis (whooping cough)
	Mental health issues (depression, anxiety, bipolar, etc.)		Overweight/obesity		Sexually transmitted diseases		Suicide
	Tobacco use including vaping		Other:				
	Which <u>issues</u> have the to 5.)  Bullying/peer pressure	ne gr	reatest impact on your Child abuse/neglect	ur co	Distracted driving (such as cell phone use, texting while driving)	nd w	reliness? (Check up  Domestic violence
	Dropping out of school		Elder abuse/neglect		Gang-related violence		Gun-related injuries
	Homelessness		Homicide (murder)		Illegal drug use		Limited access to healthcare
	Lack of affordable healthy food options		Lack of affordable housing		Lack of child car seats and seat belts use		Lack of good jobs
	Lack of good schools		Lack of people immunized to prevent disease		Lack of public transportation		Lack of quality and affordable childcare
	Lack of safe spaces to exercise and be physically active		Lack of support networks such as neighbors, friends and family		Limited places to buy groceries		Motor vehicle & motorcycle crash injuries
	Racism/discrimination		Rape/sexual assault		Smoking/electronic cigarette use or caping		Suicide
П	Teen pregnancy	П	Unsafe working	П	Other:		

conditions



For the next four questions, please imagine a ladder with steps numbered from one at the bottom to ten at the top. The top of the ladder represents the <u>best possible life</u> and the bottom of the ladder represents the worst possible life.



15. Now imagine the top of the ladder represents the best possible financial situation for you, and the bottom of the ladder represents the worst possible financial situation for you. Please indicate where on the ladder you stand right now.
1 2 3 4 5 6 7 8 9 10

Worst Possible Best Possible

The following information is used for demographic purposes and does NOT identify you; all responses are confidential.

16. What is your ZIP code? \_\_\_\_\_



17.	What is your gender	r?				
	Male	☐ Female		Transgender	□ Other	
18.	What is your age?		·			
	□ 12-17	□ 18-24	1	□ 25-34	□ 35-44	
	□ 45-54	□ 55-64	1	□ 65-74	□ 75+	
<b>19.</b>	Which racial or ethn White	ic group do you	u identify with	? (Check only 1.) American Indian: Tribal Affiliation	☐ Hispanic or La	tino
	Black of African American	□ Native Haw Other Pacif		Alaskan Native	☐ Multi-racial	
	Other					
20.	Which group(s) do y	ou most identi		k all that apply.)  Caregiver	☐ LGBTQI	
	Person experiencing homelessness	<ul><li>Person with disability</li></ul>	n a 💮	Refugee/Asylum Seeker	☐ Single parent	
	Veteran	☐ Person livin	g with	Other:	□ None	
21.	What range is your	household inco	me?			
	Less than \$20,000		20,000 - \$29,000		30,000 - \$49,000	
	50,000 - \$74,000	□ \$	75,000 - \$99,999		ver \$100,000	
22.	What is the highest			ompleted?		
	Less than a high school graduate	☐ High school or GED	l diploma 🗆	Associate's Degree	<ul><li>Currently enrovocational sch college</li></ul>	
	College degree or higher	□ Other				

# 2021 COVID-19 Survey

The purpose of this brief survey is to get your opinion about COVID-19's impact on community health and quality of life in Maricopa County since March of 2020. Information collected in this survey will be kept confidential and used only in combination with others participating in the survey. No personal identifying information will be collected. Your feedback will be used to help guide future community health improvement planning and funding efforts. This survey should take about 15 minutes. If you have questions about the survey or need it provided in an alternative language or format, please email <a href="mailto:Tiffany.Tu@maricopa.gov">Tiffany.Tu@maricopa.gov</a> and we will do our best to accommodate.



The following information is used for demographic purposes and does NOT identify you; all responses are confidential. To learn more about why CHNAs are important, please visit <a href="https://www.cdc.gov/publichealthgateway/cha/plan.html">https://www.cdc.gov/publichealthgateway/cha/plan.html</a>.

2 2 2					de in?					
2. What i	s your gende	r?								
□ Female	e 🗆	Male		□ Trai	nsgend	er		Prefer to se	lf-	☐ Prefer not to
								describe		answer
3. What i	s your age ra	nge?								
	2-17		18-24			25-	34			□ 35-44
□ 4!	5-54		55-64			65-	74			□ 75+
4. Which	racial and/or	ethni	c group do	you ide	entify	with?	(Che	ck no mo	re th	an two)
☐ Africar			American	•		Asian				Hispanic/Latinx
Americ	can/Black		Indian/Nativ	⁄e						•
			American							
□ Native	Hawaiian or		Caucasian/V	Vhite		Other	:			Prefer not to answer
other I	Pacific Islander									
5. Which	group(s) do y	ou mo	st identif	y with?	(Checl	k all th	nat ap	ply)		
☐ Adult \	with children		Single paren	it		LGBT	QI			Person experiencing
under	age 18 or living									homelessness
in the	same home									
□ Person	living with a		Immigrant			Refug	ee			Veteran
disabil										
	living with		Other			Prefe	r not to	answer		None
HIV/AI	DS									
6. What i	range is your	housel	hold incor	ne?						
☐ Less th	an \$20,000		□ \$20,0	000 - \$29,0	000			□ \$30,0	000 - 9	\$49,000
□ 50,000	- \$74,000		□ \$75,0	000 - \$99,9	999			□ Over	r \$100,000	
□ Prefer	not to answer									
			•							
7. What i	s the highest	level c	of education	on vou h	ave c	omnle	tod?			
	ian a high	_	High school			•	Colleg		П	Graduate of
	graduate		or GED	шрютта			_	e or egree (2yr)		vocational/trade
SCHOOL	graduate	'	OI GLD			ASSUC	iate de	gree (Zyr)		school
☐ Curren	tly enrolled in		Bachelor's D	)egree		Postø	raduat	e Degree		Other
college	•		(4yr)	-0.00		. 5518				
	not to answer		. , ,							

In this survey, "community is defined as the areas where you work, live, learn and/or play.



8.	Since March of 2020 (the start of the COVID-19 pandemic), how would you rate your physical
	health?

Excellent	very Good	Good	Fair	Poor
-	ou rate your curre health prior to Ma	nt physical health as Borch of 2020?	etter, Similar, or Wors	se compared to your
	Better	Similar		Worse
	•	tart of the COVID-19 pand, stress level, and you	••	you rate your mental
Excellent	Very Good	d Good	Fair	Poor
mental h	ealth prior to Ma		tter, Similar, or Worse	· ,
	Better	Similar		Worse

12. Since March of 2020 (the start of the COVID-19 pandemic), if you sought services to address your mental health, including your mood, stress level and/or your ability to think, how often have you been able to get the services you need?

			0-1-11-1-11-1							
Always		Sometimes		Never			Not Applicable			
13.	What services wo	uld l	nave improved overal	l me	ntal and physical hea	th o	f your family in the			
	last year? (Check all that apply)									
	Childcare services		In-person school		Technology and internet service		Assistance with finding employment			
	Assistance with paying utilities		Assistance with paying rent		Assistance with finding healthcare		Assistance with finding substance use treatment			
	Assistance with mental health issues		Assistance with finding COVID-19 vaccine		Other					

14. Since March of 2020, have you had enough money to pay for essentials such as:

14. Since March of 2020, have you had chough money to pay for essentials such as.								
Food	Always	Sometimes	Never	N/A				
Housing: Rent/Mortgage	Always	Sometimes	Never	N/A				
Utilities	Always	Sometimes	Never	N/A				
Car/Transportation	Always	Sometimes	Never	N/A				
Insurance	Always	Sometimes	Never	N/A				
Clothing/Hygiene Products	Always	Sometimes	Never	N/A				
Medication/Treatments	Always	Sometimes	Never	N/A				
Childcare	Always	Sometimes	Never	N/A				
Tuition or Student Loans	Always	Sometimes	Never	N/A				



<b>15.</b>	Since March of 2020, have you applied for any of the following financial assistance due to the
	impact of the COVID-19 pandemic to assist with the essential cost of living expenses listed
	above?

COVID-19 Relief Funding for You/Family	Yes	No
COVID-19 Relief Funding for your business	Yes	No
Unemployment due to loss of job (laid off)	Yes	No
Unemployment due to staying home to care for children, elderly parents, or ill family members	Yes	No
Unemployment due to COVID-19 illness (self)	Yes	No
WIC (Women, Infant, and Children)	Yes	No
SNAP Food Stamps	Yes	No
Medicaid Insurance	Yes	No

16.	Since March of 2020, how often did you seek financial assistance to help pay for healthcare
	expenses (e.g. doctor bills, medications, medical treatments, doctor co-pay, etc.)

Always	Sometimes	Never	N/A	l

# 17. If you received a stimulus check in the fall of 2020 and spring of 2021, what impact did this have on alleviating your essential living expenses and access to healthcare?

Strong Impact	Moderate Impact	Weak Impact	No Impact/No	Did Not Receive
			difference	

# 18. Since March of 2020, was your employment impacted due to the COVID 19 pandemic? (Check all that apply)

No, continued working the same number of hours	No, required to continue working onsite	Yes, work hours were reduced	Yes, required to telework
Yes, furloughed (temporary job loss, able to return to work once management contacts you)	Yes, laid off	Yes, quit to care for children due to school closure	Yes, quit to care for ill family members
Yes, quit due to COVID-19 illness (self)	Yes, unable to return to work due to COVID- 19 illness (long-term effects)	Yes, started a new job	Other:

# 19. Since March of 2020, how do you currently pay for your healthcare including medications, dental, and health treatments? (Check all that apply)

Health insurance purchased on my own or by family member	Health insurance provided through employer	Indian Health Services	Medicaid/AHCCCS
Medicare	Use free clinics	Use my own money (out of pocket)	Veterans administration
Did not seek healthcare since March of 2020	Other:		



	in your community?	(Che	eck all that apply)				
	Lack of childcare		Difficulty finding the right provider for my care		Fear of exposure of COVID-19 in a healthcare setting		Unsure if healthcare need is a priority during this time
	Distance to provider		Inconvenient office hours		No health insurance coverage		Not enough health insurance coverage
	Transportation to appointments		Understanding of language, culture, or sexual orientation differences		I have not experienced any barriers		Other:
21.	Since March of 2020 that apply)	, wh	at have been the gre	ates	t strengths of your c	omn	nunity? (Check all
	Ability to communicate with city/town leadership and feel that my voice is heard		Accepting of diverse residents and cultures		Access to schools or school alternatives		Access to affordable childcare
	Access to affordable healthy foods		Access to COVID-19 testing events		Access to cultural & educational events		Access to medical car
	Access to affordable housing		Access to COVID-19 vaccine events		Access to quality online school options		Access to mental health services
	Access to community programming such as classes & trainings		Access to Flu vaccine events		Access to jobs & healthy economy		Access to parks and recreation sites
	Access to public libraries and community centers		Access to safe walking and biking routes		Access to substance abuse treatment services		Access to low crime / safe neighborhood s
	Access to public transportation		Access to services for seniors		Access to support networks such as neighbors, friends, and family		
	Access to religious or spiritual events		Access to social services for residents in need or crisis		Access to clean environments and streets		Other:
2.	Since March of 2020 impact on your com				vellness? (Check all ti		
	Alcohol/Substance abuse		Cancers		Dementia/Alzheimer's		Diabetes
	Heart disease and stroke		High blood pressure or cholesterol		HIV/AIDS		Lung disease (asthma COPD, emphysema)
	Vaccine preventable disease such as flu, measles, and pertussis (whooping cough)		Mental health issues (depression, anxiety, bipolar, etc)		Overweight/ obesity		Sexually transmitted disease



	Tobacco use including vaping	Other:					
23.	Since March of 2020 community's health		_		_	est i	mpact on your
	Child abuse/elder abuse & neglect	☐ Distracted d (such as cell use, texting	riving phone	□ Dome	estic violence / I assault		Gang-related violence
	Gun-related injuries	driving)  Limited/lack to COVID19			of affordable ny food options		Lack of people immunized to prevent disease
	Homelessness	☐ Limited acce	ess to	☐ Lack of housing	of affordable		Lack of public transportation
	Drug/substance abuse (illegal & prescribed)	☐ Limited accemental/beh	avioral	1	of jobs		Lack of quality and affordable childcare
	Lack of COVID-19 vaccine access	Limited acce educational supportive programing children and adolescents	and for	educa	of alternative tional tunities		Lack of safe spaces to exercise and be physically active
	Lack of support networks such as neighbors, friends, and family Teen Pregnancy	☐ Motor vehic motorcycle injuries ☐ Other:	crash	☐ Racism/ discrimination			Suicide
24.	Overall, how easy w Very easy to use	□ Neith	tronic surver easy nor oult to use	<b>/ey?</b> ☐ Difficult to u	ıse	□ Very difficult to use	
25.	Based on the given	survey question	s above, t	he inform	ation provided	was	easy to understand
	Strongly agree	Agree	□ Neutr	ral	□ Disagree		☐ Strongly disagree
	What else would yo didn't ask?  Want to tell us more interested by indica so we can contact you are interested to be a so we can contact you are a so we can contact you a	e? We want to s ting your type o ou. OVID-19.	hare com f experie	munity me	embers' stories	. Let	: us know you're



My work was impacted by COVID-19.	
Other:	

Thank you for completing MCDPH's COVID-19 Impact Community Health Assessment Survey.

2019 & 2021 Survey Demographics

Table 13. Survey Demographics		
	2019	2021
Total Number of Participants	11,893	14,380
Race / Ethnicity		
African American/Black	3.0%	4.1%
American Indian/Native American	2.0%	1.4%
Asian	25.0%	4.5%
Caucasian/White	61.0%	64.5%
Hispanic/Latinx	4.0%	18.3%
Other	6.0%	N/A
Native Hawaiian/Other Pacific Islander	N/A	1.2%
Two or more races	N/A	1.2%
Unknown/Not given	N/A	4.9%
Age		
12-24	8.0%	6.4%
24-44	32.0%	30.9%
45-64	39.0%	43.0%
65+	21.0%	20.0%
Gender		
Female	73.0%	68.9%
Male	25.0%	29.1%
Additional Genders	N/A	0.6%
Other	1/0%	
Unknown/Not Given	N/A	1.4%



# APPENDIX B. STEERING COMMITTEE AND ADDITIONAL STAKEHOLDERS

Banner Health's CHNA Steering Committee is comprised of leaders from throughout Banner Health's system. These leaders represent our Arizona Community Delivery, Wester Division and Rural Facilities, as well as our Academic Medical Centers. In collaboration with Banner Behavioral Health Hospital's leadership team and Banner Health's Strategy Planning department, the Steering Committee is instrumental in both the development of the CHNA process and the continuation of Banner Health's commitment to providing services that meet community health needs.

Table 14. Banner Health Steering Committee		
Steering Committee Member	Title	
Todd Werner	Senior Vice President, Acute Care Delivery	
Sarah Frost	CEO, Banner University Medical Center – Tucson & South	
Margo Karsten	Division President, Western Division	
Daniel Post	CEO, Banner University Medical Center – Phoenix	
Lamont Yoder	Division President, Arizona Community Delivery	

# **CHNA Facility Based Champions**

A working team of CHNA Champions from each of Banner Health's hospitals meets on a monthly basis to review the ongoing process of community stakeholder meetings, report creation, and action plan implementation. This group consists of membership made up of CEOs, CNOs, COOs, facility directors, quality management personnel, volunteer services leaders, and other clinical stakeholders.